

DIGI-MET® QuickStart Electronic

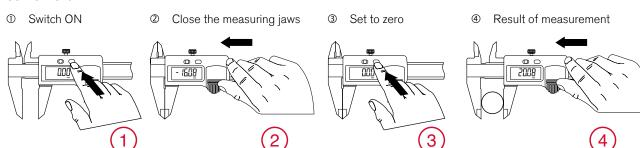


QuickStart-Electronic with the QuickLock-Function for only one zero setting

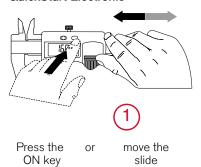
All digital calipers with the QuickStart-Electronic also have the QuickLock Function. Only set the zero position once, zero position remains stored for all further measurements. When the QuickLock Function is activated a lock symbol appears in the display, this ensures that the zero position is protected against any operating error caused by accidental usage of the operating keys (keys are locked). The caliper is immediately ready for measurement; once the caliper is switched ON or the slide is moved, the display is automatically activated.

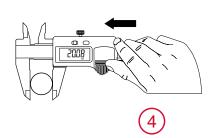
The need to reset to zero as with a conventional caliper once it is switched on is obsolete.

Conventional



QuickStart Electronic





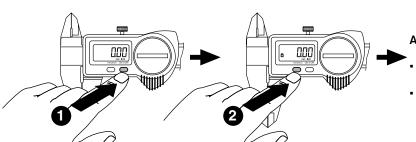
DIGI-MET® QuickLock Function





2. Activate the QuickLock Function





Advantages of the QuickLock Function

- The caliper is immediately ready for measurement
- Lock symbol appears in the display. This ensures that the zero position is protected against any operating error caused by accidental usage of the operating keys (keys are locked)

